CEMENT AND CONCRETE REFERENCE LABORATORY PROFICIENCY SAMPLE PROGRAM

Final Report Pozzolan Proficiency Samples Number 63 and Number 64



October 2018



www.ccrl.us

October 16, 2018

To: Participants in the CCRL Pozzolan Proficiency Sample Program

SUBJECT: Pozzolan Proficiency Samples No. 63 and No. 64

Following is the final report for the pair of CCRL **Pozzolan** Proficiency Samples which were distributed in August 2018. Both samples were a Class C fly ash.

This report consists of two parts and each part must be downloaded from our website located at: http://www.ccrl.us/. One part contains general information that consists of a statistical Summary of Results, a set of Scatter Diagrams, and other associated information. The second part is laboratory specific information that consists of the Table of Results containing test results and ratings for your laboratory.

The CCRL Proficiency Sample Programs are intended for internal use by the laboratory as a tool to identify potential problems in laboratory procedures or test equipment and to initiate remedial actions. These programs are designed to complement the CCRL Laboratory Inspection Program as part of a total quality system. Care should be taken when using this program for any other purpose.

Additional samples of these two samples and other CCRL samples are available for purchase. These samples may be useful for equipment verification, technician training, and research. Contact CCRL for availability and price.

It is presently anticipated that the next Pozzolan Proficiency Samples will be distributed in August 2019.

Sincerely,

Kent Niedzielski Program Manager, Proficiency Samples Cement and Concrete Reference Laboratory To: Participants in the CCRL Pozzolan Proficiency Sample Program

FROM: Kent Niedzielski, Program Manager, Proficiency Samples

SUBJECT: Explanation of Final Report on Results of Tests on Pozzolan Proficiency

Samples No. 63 and No. 64

This memo and the material included with it constitute the final report and summary of results for the current pair of Pozzolan Proficiency Samples, which were distributed in August 2018. This material includes a Table of Results for individual laboratory data, a statistical Summary of Results, and a set of Scatter Diagrams. Your unique laboratory number is displayed at the top of the individual Table of Results.

An explanation of the program is contained in the paper: "Statistical Evaluation of Interlaboratory Cement Tests" by J. R. Crandall and R. L. Blaine View Document, and "Statistical Aspects of the Cement Testing Program" by W.J. Youden View Document, which can be found in Volume 59, Proceedings of the 62nd Annual Meeting of the Society, June 25, 1959, American Society for Testing and Materials.

Laboratory Ratings

Each laboratory receives an individualized Laboratory Ratings. Each line of the ratings shows the test title and the reporting unit in the first two columns. After that it lists in order, the laboratory's results for the odd and even numbered samples, overall averages for the odd and even numbered samples, and the laboratory's ratings for the odd and even samples.

The ratings for the individual laboratory were determined in the manner described by Crandall and Blaine using a rating scale of 1 to 5 instead of 0 to 4. The ratings have no valid standing beyond showing the difference between the individual laboratory result and the average for a particular test. Laboratory Ratings are calculated using the unrounded values for average and standard deviation.

The following table details the relationship between the ratings and the averages.

Ratings	Range (Number of Standard Deviations)	Number (Per 100) of Laboratories achieving the rating ¹
5	Less than 1	69
4	1 to 1.5	18
3	1.5 to 2	9
2	2 to 2.5	3
1	Greater than 2.5	1

The sign of the rating merely shows whether the result reported was greater or less than the average obtained. In cases where some laboratories' results are eliminated, averages, standard deviations, coefficients of variation, and the ratings of the other laboratories' results, are recalculated using the data remaining after the elimination. Since the laboratory ratings given are the results from this one series of tests, you need not attach too much significance to a single low rating, or pair of ratings, from this one series. A continuing tendency to get low ratings on several pairs of samples should lead a laboratory to consider the types of error, systematic and random, contribute to ratings that are low. Systematic error, which is indicated by low ratings with the same signs on each pair of samples, means a consistent error is occurring in equipment and/or test procedures. One indication of random error is low ratings on both

¹Youden, W.J., "Statistical Aspects of the Cement Testing Program", *Proceedings of the American Society for testing and Materials Volume 59*, 1959.

samples with different signs. Since systematic error occurs with more regularity, its cause is generally easier to find than the cause of random error.

Summary of Results

The Summary of Results provide the statistical summary for each test. Each line lists the test, the number of participants represented, the averages, standard deviations and coefficients of variations. When necessary the data from the test is represented in two lines, one line with all results reported, and then a second line with outlying results omitted. Sometimes two or more recalculations are required to eliminate all outliers from the test. In these cases, all the laboratories omitted in previous recalculations are also omitted in subsequent ones. Results omitted are values that are more than three standard deviations from the mean of one or both samples. Elimination of these outlying results may little effect on the average, but may have a more pronounced effect on the standard deviation and coefficient of variation.

Scatter Diagrams

General scatter diagrams are supplied with this report. Crandall and Blaine describe the manner of preparing scatter diagrams, and their interpretation, in the paper published in the 1959 ASTM Proceedings.

Using the results received from each laboratory, a scatter diagram is generated for each test method by plotting the value for the odd numbered samples on the X, or horizontal axis, against the value for the even numbered samples on the Y, or vertical axis. Vertical and horizontal dashed lines, which divide the diagrams into four sections or quadrants, place the average values for the odd and even numbered samples, respectively. The first line of print under the diagram includes the test number, as given on the data sheet, the test title, and the number of data points on the diagrams. The number of plotted points may not agree with the total number of data pairs included in the analysis because a few points may be off the diagram, and some points may represent several data pairs, which are identical. Laboratories whose points are off the diagram will have a rating of ± 1 for that particular test.

As described in Crandall and Blaine, a tight circular pattern of points around the intersection of the median lines is the ideal situation. Stretching out of the pattern into the first (upper right) and third (lower left) quadrants, suggests some kind of bias, or tendency for laboratories to get high or low results on both samples. Examination of the scatter diagrams indicates strong evidence of bias on many tests.

CCRL PROFICIENCY SAMPLE PROGRAM

Pozzolan Proficiency Samples No. 63 and No. 64 Final Report – October 16, 2018 SUMMARY OF RESULTS

Sample No. 63

Sample No. 64

Test (unit)	#Labs	Average	S.D.	C.V.	Average	S.D.	C.V.	
Moisture Conte	nt (percent)							
	70	0.14	0.09	60	0.12	0.07	60	
	*67	0.13	0.06	42	0.11	0.05	47	
* Labs I	Eliminated - 1	0, 284, 736						
Silicon Dioxide	(percent)							
	55	39.71	1.68	4.2	36.79	2.00	5.4	
	*50	39.54	0.51	1.3	36.43	0.40	1.1	
* Labs I	Eliminated - 1	, 50, 125, 126,	2437					
Aluminum Oxid	e (minor oxid	des included) (percent)					
	11	21.73	0.89	4.1	19.90	0.91	4.6	
No Lab	s Eliminated f	or This Test						
Aluminum Oxid	e (minor oxid	des excluded)	(percent)					
	52	19.60	0.58	3.0	17.69	0.75	4.2	
	*46	19.62	0.25	1.3	17.60	0.23	1.3	
* Labs I	Eliminated - 1	4, 42, 47, 125,	1251, 2437					
Ferric Oxide (pe	ercent)							
	54	5.44	0.25	4.6	6.05	0.30	5.0	
	*51	5.43	0.17	3.1	6.06	0.25	4.1	
* Labs I	Eliminated - 4	2, 125, 2437						
Calcium Oxide	(minor oxide:	s included) (pe	ercent)					
	11	23.28	0.63	2.7	26.25	0.67	2.6	
No Lab	s Eliminated f	or This Test						
Calcium Oxide	(minor oxide:	s excluded) (p	ercent)					
	50	22.87	0.68	3.0	25.70	1.00	3.9	
	*47	22.77	0.47	2.1	25.80	0.44	1.7	
* Labs I	Eliminated - 5	0, 125, 2437						
Magnesium Oxi	de (percent)							
-	57	4.88	0.41	8.5	5.46	0.50	9.1	
	*53	4.93	0.13	2.6	5.53	0.16	2.9	
* Labs I	Eliminated - 1	25, 126, 2437,						

CCRL PROFICIENCY SAMPLE PROGRAM

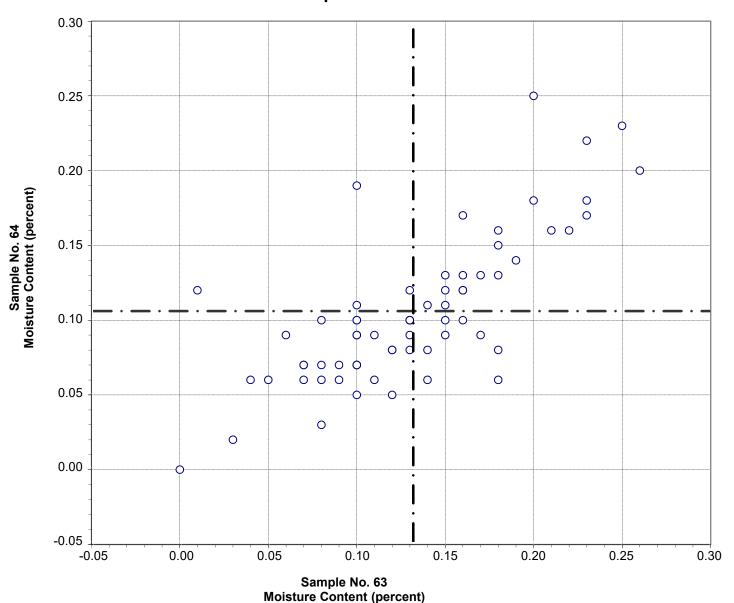
Pozzolan Proficiency Samples No. 63 and No. 64 Final Report – October 16, 2018 SUMMARY OF RESULTS

Sample No. 63

Sample No. 64

Test (unit)	#Labs	Average	S.D.	C.V.	Average	S.D.	C.V.	
Sulfur Trioxide	(nercent)							
	65	1.52	0.17	11.0	2.00	0.23	11.4	
	*60	1.50	0.08	5.1	1.98	0.10	5.0	
* Labs I	Eliminated - 4,	50, 125, 126,						
Loss on Ignition	n (percent)							
	77	0.82	0.16	19	0.45	0.11	24	
	*73	0.81	80.0	11	0.44	0.06	15	
* Labs I	Eliminated - 10	0, 11, 1251, 29	38					
Sodium Oxide (nercent)							
Codidiii Oxide (56	1.36	0.16	12.0	1.68	0.20	12.1	
	*48	1.34	0.07	5.4	1.69	0.07	4.0	
* Labs I		125, 126, 221						
	,	, ,	, ,	, ,				
Potassium Oxid	de (percent)							
	58	0.82	0.09	11.6	0.57	0.17	30.5	
	*55	0.82	0.03	3.1	0.54	0.02	3.8	
* Labs I	Eliminated - 1,	1251, 2437						
Available Sodiu	ım Oxide (ner	cent)						
7tranabio ocaia	21	0.72	0.21	30	0.87	0.27	31	
No Lab	s Eliminated fo							
Available Potas	-	· ·						
	21	0.36	0.15	42	0.27	0.14	50	
	*19	0.33	0.11	32	0.23	0.06	27	
* Labs I	Eliminated - 15	5, 2522						
Available Alkali	(percent)							
	24	1.12	0.43	39	1.21	0.47	39	
No Lab	s Eliminated fo	or This Test						

CCRL Proficiency Sample Program Moisture Content POZZOLAN Samples No. 63 and No. 64

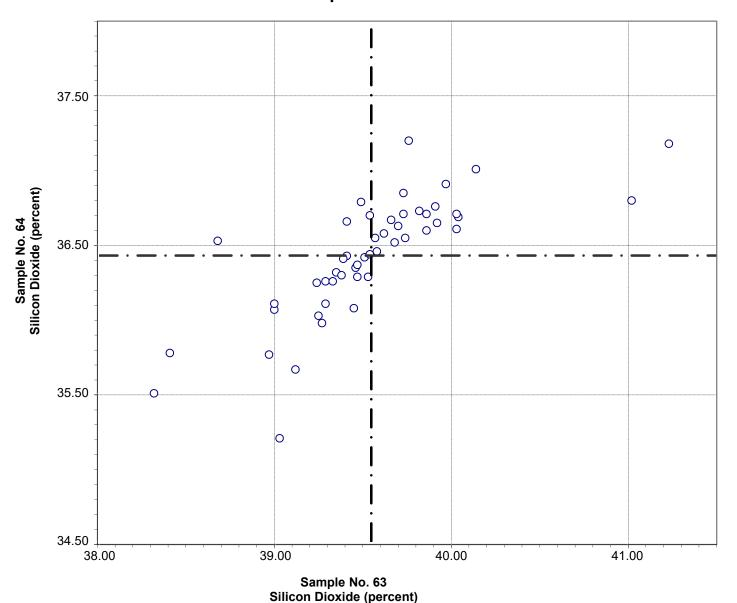


Test No. 5 Moisture Content 67 Points

Sample No. 63 Ave 0.13 S.D. 0.06 C.V. 42 Sample No. 64 Ave 0.11 S.D. 0.05 C.V. 47

Labs Eliminated: 10, 284, 736

CCRL Proficiency Sample Program Silicon Dioxide POZZOLAN Samples No. 63 and No. 64

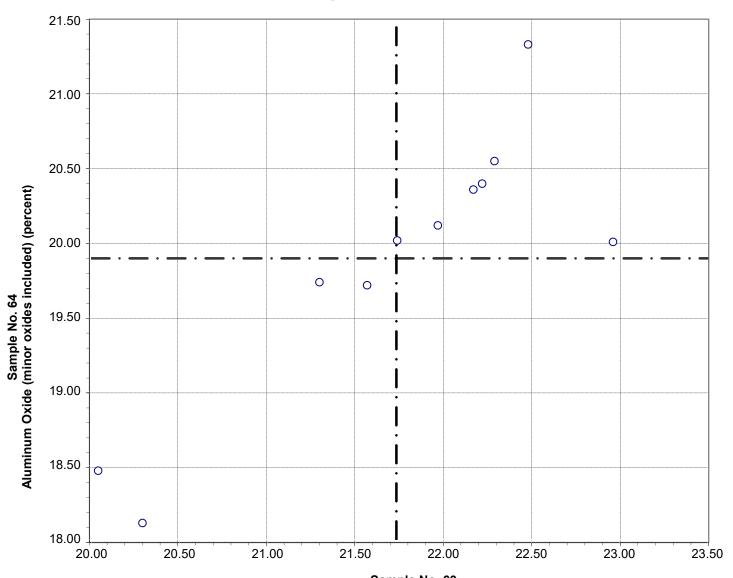


Test No. 10 Silicon Dioxide 50 Points

Sample No. 63 Ave 39.54 S.D. 0.51 C.V. 1.3 Sample No. 64 Ave 36.43 S.D. 0.40 C.V. 1.1

Labs Eliminated: 1, 50, 125, 126, 2437

CCRL Proficiency Sample Program Aluminum Oxide (minor oxides included) POZZOLAN Samples No. 63 and No. 64

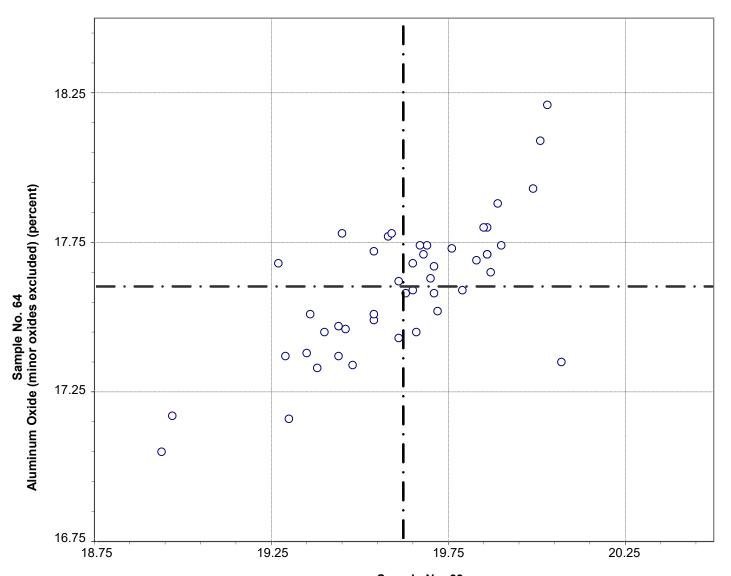


Sample No. 63
Aluminum Oxide (minor oxides included) (percent)

Test No. 20 Aluminum Oxide (minor oxides included) 11 Points

Sample No. 63 Ave 21.73 S.D. 0.89 C.V. 4.1 Sample No. 64 Ave 19.90 S.D. 0.91 C.V. 4.6

CCRL Proficiency Sample Program Aluminum Oxide (minor oxides excluded) POZZOLAN Samples No. 63 and No. 64



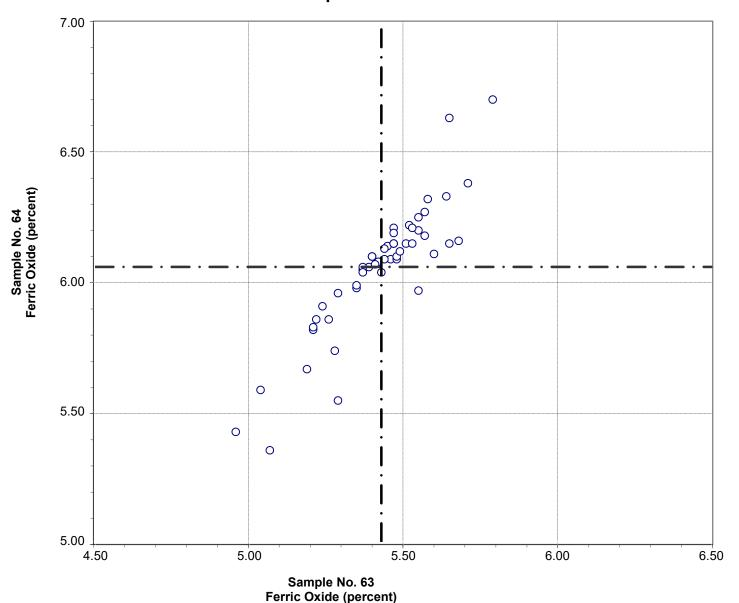
Sample No. 63
Aluminum Oxide (minor oxides excluded) (percent)

Test No. 21 Aluminum Oxide (minor oxides excluded) 46 Points

Sample No. 63 Ave 19.62 S.D. 0.25 C.V. 1.3 Sample No. 64 Ave 17.60 S.D. 0.23 C.V. 1.3

Labs Eliminated: 14, 42, 47, 125, 1251, 2437

CCRL Proficiency Sample Program Ferric Oxide POZZOLAN Samples No. 63 and No. 64

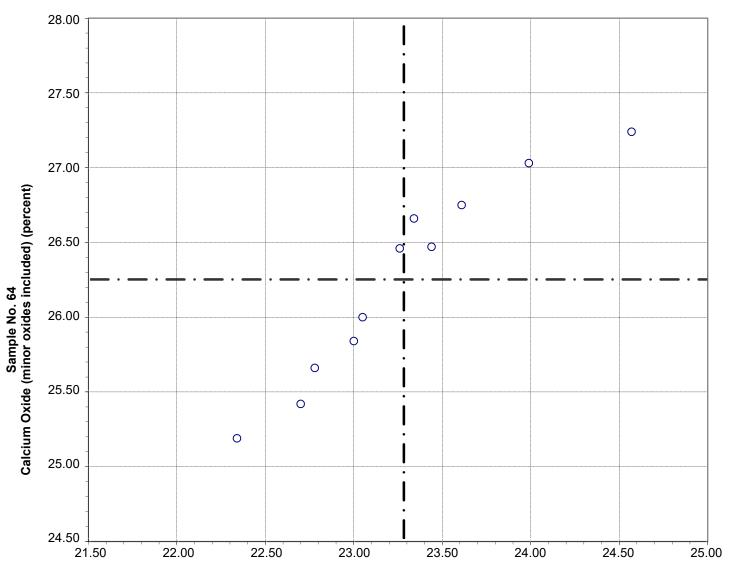


Test No. 30 Ferric Oxide 51 Points

Sample No. 63 Ave 5.43 S.D. 0.17 C.V. 3.1 Sample No. 64 Ave 6.06 S.D. 0.25 C.V. 4.1

Labs Eliminated: 42, 125, 2437

CCRL Proficiency Sample Program Calcium Oxide (minor oxides included) POZZOLAN Samples No. 63 and No. 64

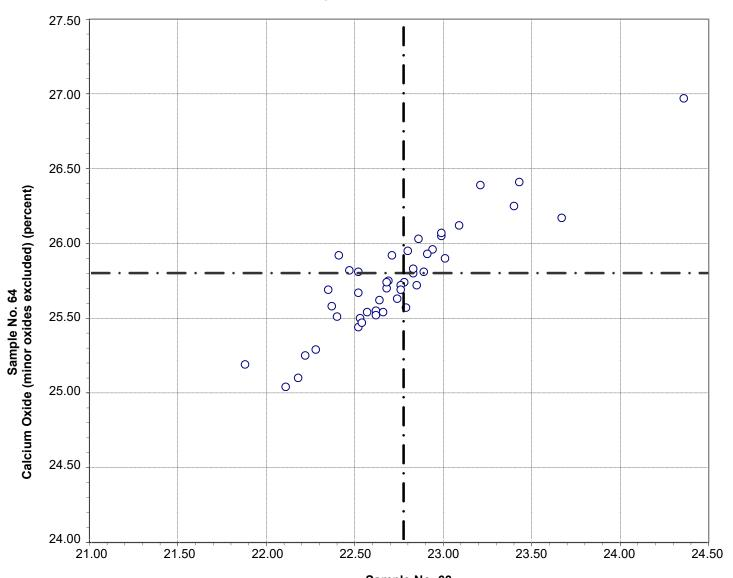


Sample No. 63
Calcium Oxide (minor oxides included) (percent)

Test No. 40 Calcium Oxide (minor oxides included) 11 Points

Sample No. 63 Ave 23.28 S.D. 0.63 C.V. 2.7 Sample No. 64 Ave 26.25 S.D. 0.67 C.V. 2.6

CCRL Proficiency Sample Program Calcium Oxide (minor oxides excluded) POZZOLAN Samples No. 63 and No. 64



Sample No. 63
Calcium Oxide (minor oxides excluded) (percent)

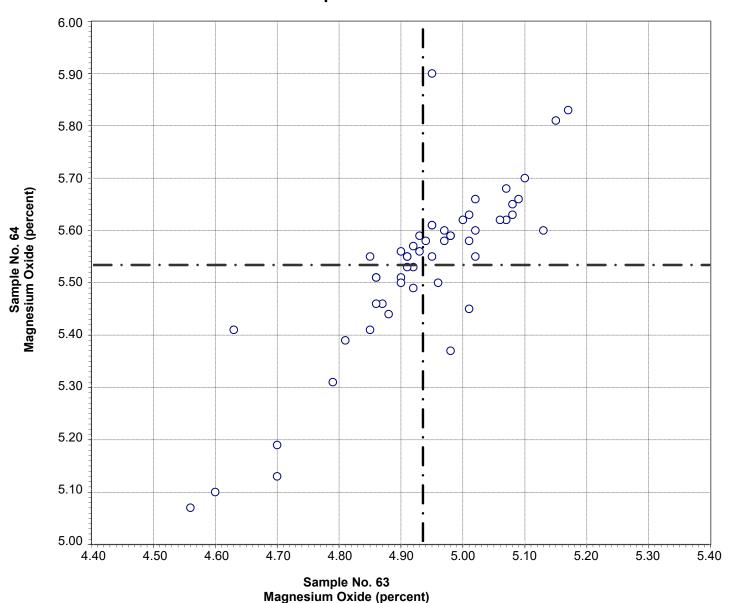
Test No. 42 Calcium Oxide (minor oxides excluded) 46 Points

Sample No. 63 Ave 22.77 S.D. 0.47 C.V. 2.1 Sample No. 64 Ave 25.80 S.D. 0.44 C.V. 1.7

Labs Eliminated: 50, 125, 2437

Labs off Diagram: 1

CCRL Proficiency Sample Program Magnesium Oxide POZZOLAN Samples No. 63 and No. 64

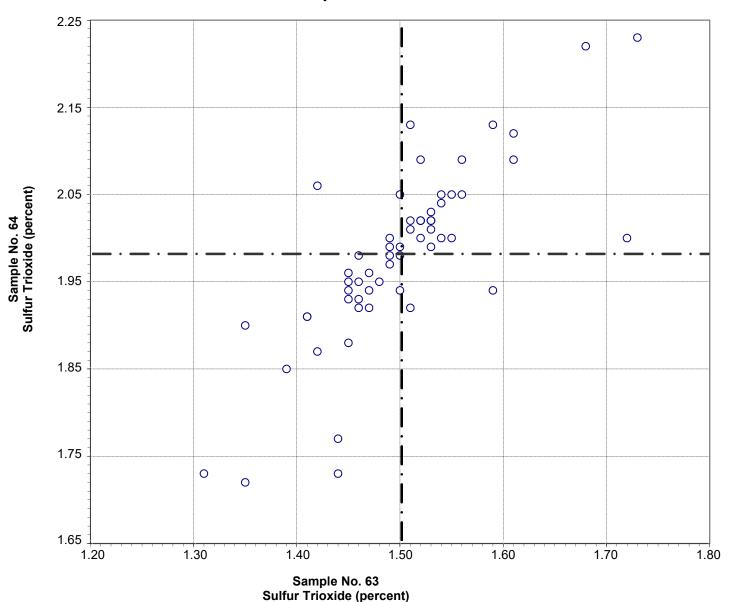


Test No. 50 Magnesium Oxide 53 Points

Sample No. 63 Ave 4.93 S.D. 0.13 C.V. 2.6 Sample No. 64 Ave 5.53 S.D. 0.16 C.V. 2.9

Labs Eliminated: 125, 126, 2437, 3291

CCRL Proficiency Sample Program Sulfur Trioxide POZZOLAN Samples No. 63 and No. 64

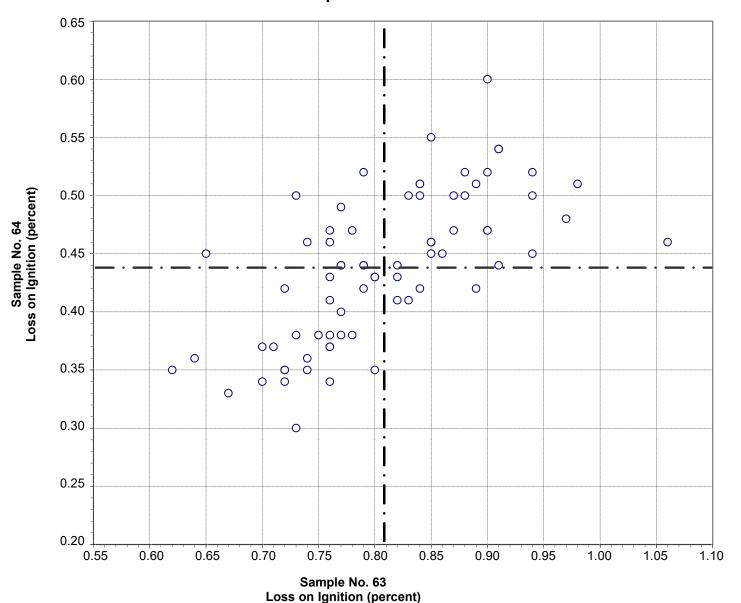


Test No. 60 Sulfur Trioxide 60 Points

Sample No. 63 Ave 1.50 S.D. 0.08 C.V. 5.1 Sample No. 64 Ave 1.98 S.D. 0.10 C.V. 5.0

Labs Eliminated: 4, 50, 125, 126, 2437

CCRL Proficiency Sample Program Loss on Ignition POZZOLAN Samples No. 63 and No. 64

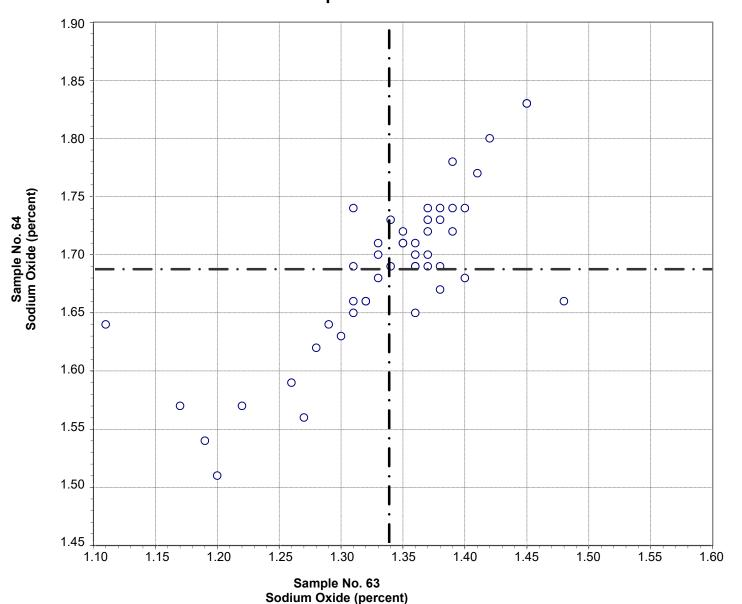


Test No. 70 Loss on Ignition 73 Points

Sample No. 63 Ave 0.81 S.D. 0.08 C.V. 11 Sample No. 64 Ave 0.44 S.D. 0.06 C.V. 15

Labs Eliminated: 10, 11, 1251, 2938

CCRL Proficiency Sample Program Sodium Oxide POZZOLAN Samples No. 63 and No. 64

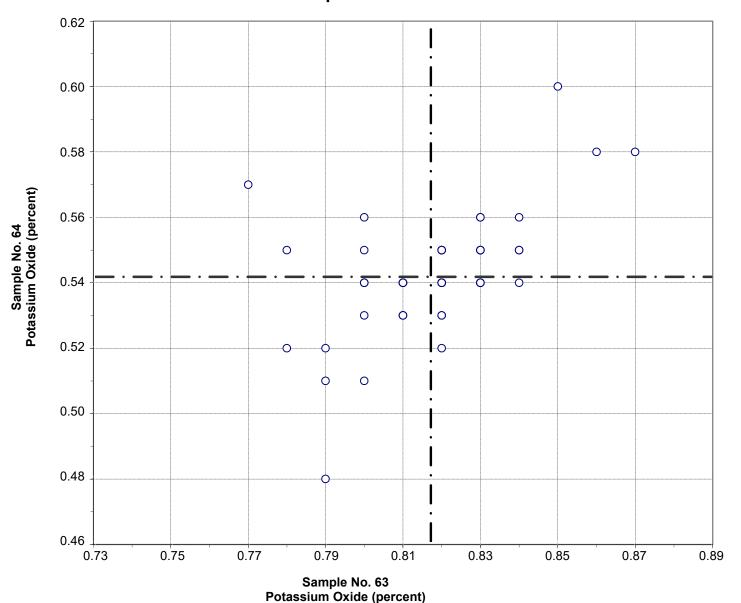


Test No. 90 Sodium Oxide 48 Points

Sample No. 63 Ave 1.34 S.D. 0.07 C.V. 5.4 Sample No. 64 Ave 1.69 S.D. 0.07 C.V. 4.0

Labs Eliminated: 1, 125, 126, 221, 958, 1038, 1251, 2437

CCRL Proficiency Sample Program Potassium Oxide POZZOLAN Samples No. 63 and No. 64



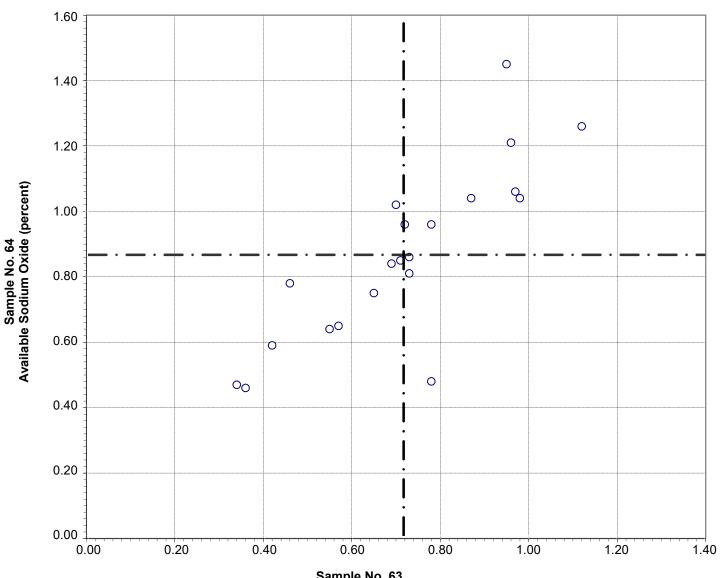
Test No. 100 Potassium Oxide 53 Points

Sample No. 63 Ave 0.82 S.D. 0.03 C.V. 3.1 Sample No. 64 Ave 0.54 S.D. 0.02 C.V. 3.8

Labs Eliminated: 1, 1251, 2437

Labs off Diagram: 14, 221

CCRL Proficiency Sample Program Available Sodium Oxide POZZOLAN Samples No. 63 and No. 64

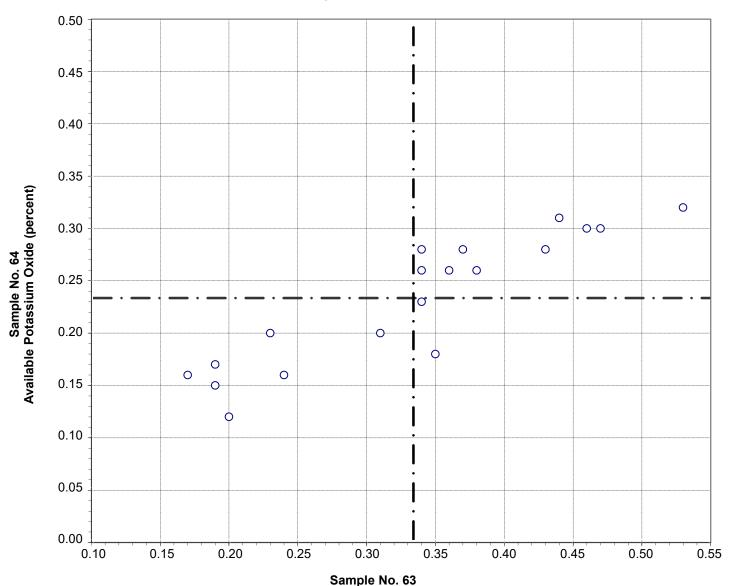


Sample No. 63 Available Sodium Oxide (percent)

Test No. 91 Available Sodium Oxide 21 Points

Sample No. 63 Ave 0.72 S.D. 0.21 C.V. 30 Sample No. 64 Ave 0.87 S.D. 0.27 C.V. 31

CCRL Proficiency Sample Program Available Potassium Oxide POZZOLAN Samples No. 63 and No. 64



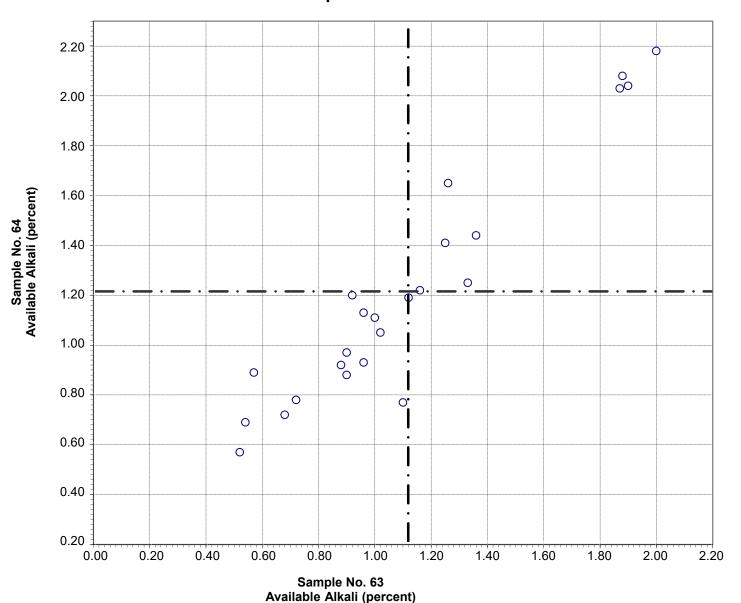
Available Potassium Oxide (percent)

Test No. 93 Available Potassium Oxide 19 Points

Sample No. 63 Ave 0.33 S.D. 0.11 C.V. 32 Sample No. 64 Ave 0.23 S.D. 0.06 C.V. 27

Labs Eliminated: 15, 2522

CCRL Proficiency Sample Program Available Alkali POZZOLAN Samples No. 63 and No. 64



Test No. 95 Available Alkali 24 Points

Sample No. 63 Ave 1.12 S.D. 0.43 C.V. 39 Sample No. 64 Ave 1.21 S.D. 0.47 C.V. 39

CCRL PROFICIENCY SAMPLE PROGRAM

Pozzolan Proficiency Samples No. 63 and No. 64 Final Report – October 16, 2018 SUMMARY OF RESULTS

Sample No. 63

Sample No. 64

Test (unit)	#Labs	Average	S.D.	C.V.	Average	S.D.	C.V.
ensity (g/cm³)							
	58	2.54	0.07	2.9	2.63	0.07	2.7
	*57	2.55	0.04	1.5	2.63	0.04	1.3
* Labs	Eliminated - 28	34					
neness - 45 µ	m Sieve Reta	ined (percent)				
	77	18.20	4.06	22.3	15.85	3.70	23.4
	*72	18.09	1.09	6.0	15.63	1.09	7.0
* Labs	Eliminated - 1	5, 19, 22, 25, 4	1221				
rying Shrinka	ge (percent)						
	19	0.001	0.031	4964	0.002	0.030	1591
No Lab	s Eliminated fo	or This Test					
utoclave Expa	ansion (perce	nt)					
	53	0.01	0.03	328	0.01	0.02	318
	*50	0.00	0.01	319	0.00	0.01	505
* Labs l	Eliminated - 20	0, 125, 823					
ormal Consist	tency Water (percent)					
	54	24.0	4.5	18.8	23.7	4.4	18.6
	*52	23.1	0.4	1.9	22.9	0.4	1.7
* Labs	Eliminated - 12	221, 1251					
r Entrainment	t (percent)						
	11	0.035	0.018	51	0.029	0.015	51
No Lab	s Eliminated fo	or This Test					
rength Activit	ty Index - 7 da	ay (percent)					
	60	94	6.0	6.3	94	6.2	6.6
	*58	94	4.7	5.0	94	5.7	6.1
* Labs	Eliminated - 1	48, 176					
rength Activit	ty Index - 28 c	day (percent)					
-	58	101	5.9	5.8	98	6.0	6.1
	*56	101	4.8	4.7	98	5.4	5.5

CCRL PROFICIENCY SAMPLE PROGRAM

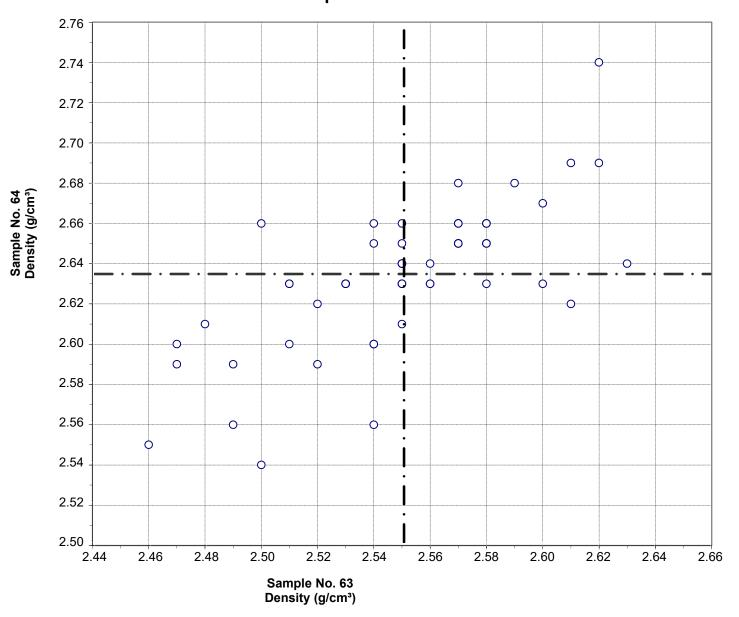
Pozzolan Proficiency Samples No. 63 and No. 64 Final Report – October 16, 2018 SUMMARY OF RESULTS

Sample No. 63

Sample No. 64

Test (unit)	#Labs	Average	S.D.	C.V.	Average	S.D.	C.V.	
SAI Water Requ	uirement (per	cent)						
	58	94	7.0	7.4	94	6.8	7.2	
	*57	95	1.4	1.4	95	1.4	1.5	
* Labs	Eliminated - 1							
Alkali-Silica Re	action - Redu	ction of Expar	nsion (perc	cent)				
	9	17	48	277	-137	132	-96	
No Lab	s Eliminated fo	or This Test						

CCRL Proficiency Sample Program Density POZZOLAN Samples No. 63 and No. 64

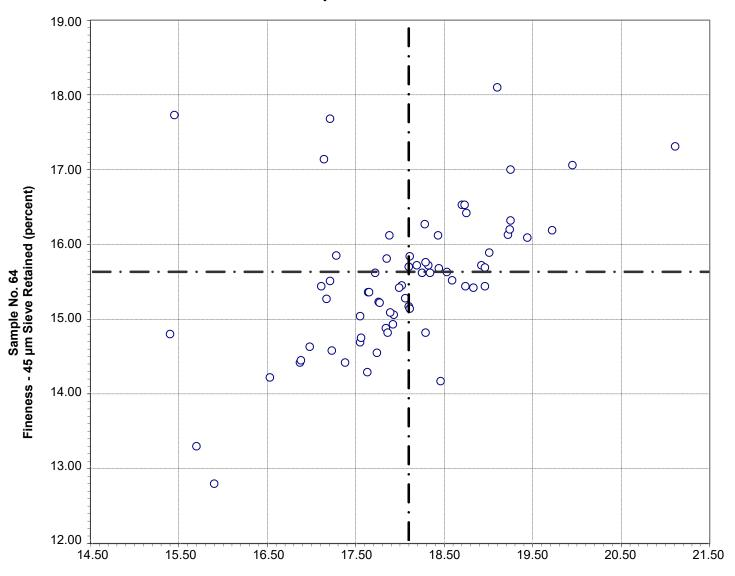


Test No. 310 Density 57 Points

Sample No. 63 Ave 2.55 S.D. 0.04 C.V. 1.5 Sample No. 64 Ave 2.63 S.D. 0.04 C.V. 1.3

Labs Eliminated: 284

CCRL Proficiency Sample Program Fineness - 45 µm Sieve Retained POZZOLAN Samples No. 63 and No. 64



Sample No. 63 Fineness - 45 µm Sieve Retained (percent)

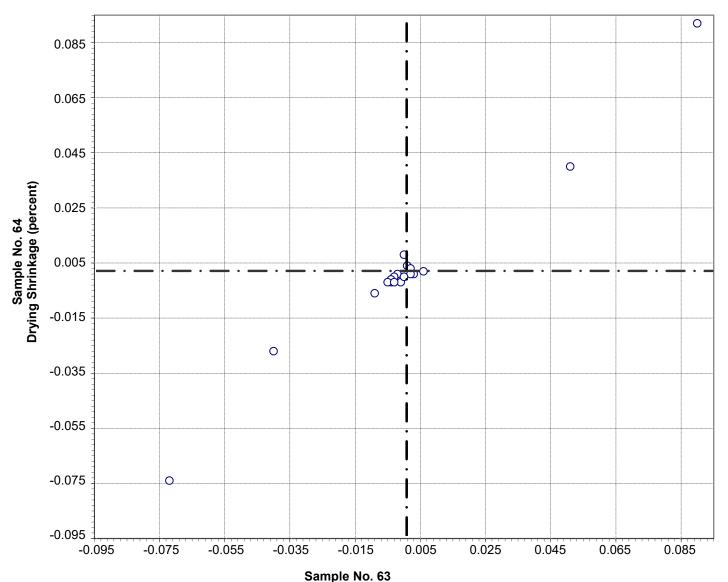
Test No. 281 Fineness - 45 µm Sieve Retained 70 Points

Sample No. 63 Ave 18.09 S.D. 1.09 C.V. 6.0 Sample No. 64 Ave 15.63 S.D. 1.09 C.V. 7.0

Labs Eliminated: 15, 19, 22, 25, 4221

Labs off Diagram: 125, 823

CCRL Proficiency Sample Program Drying Shrinkage POZZOLAN Samples No. 63 and No. 64

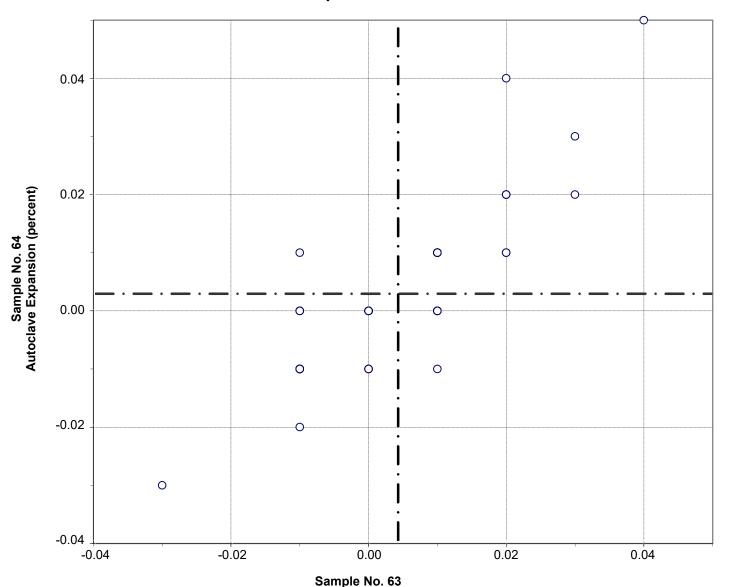


Drying Shrinkage (percent)

Test No. 340 Drying Shrinkage 19 Points

Sample No. 63 Ave 0.001 S.D. 0.031 C.V. 4964 Sample No. 64 Ave 0.002 S.D. 0.030 C.V. 1591

CCRL Proficiency Sample Program Autoclave Expansion POZZOLAN Samples No. 63 and No. 64



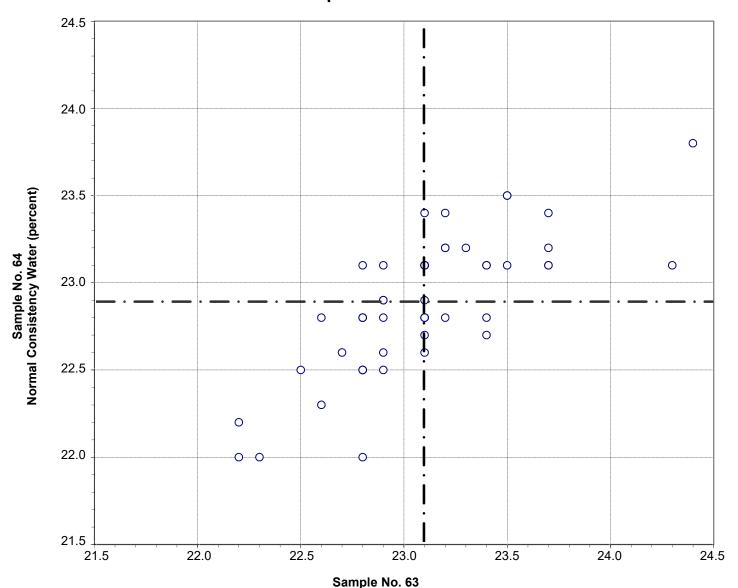
Test No. 160 Autoclave Expansion 50 Points

Autoclave Expansion (percent)

Sample No. 63 Ave 0.00 S.D. 0.01 C.V. 319 Sample No. 64 Ave 0.00 S.D. 0.01 C.V. 505

Labs Eliminated: 20, 125, 823

CCRL Proficiency Sample Program Normal Consistency Water POZZOLAN Samples No. 63 and No. 64



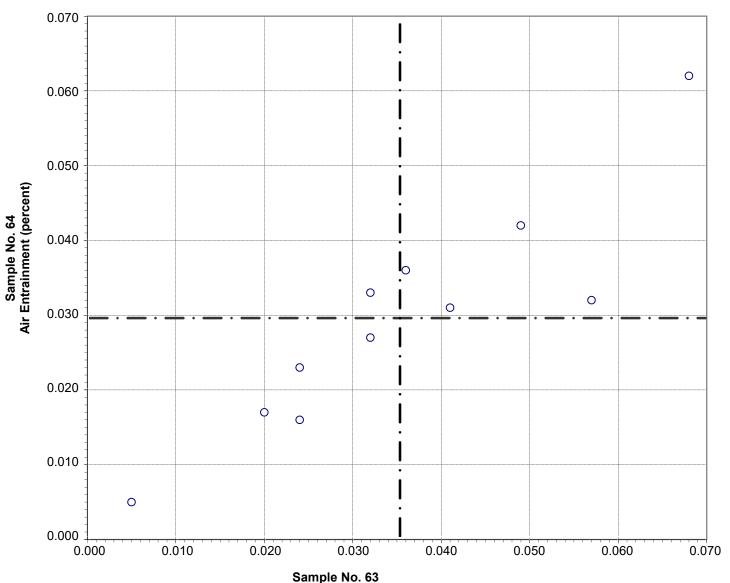
Normal Consistency Water (percent)

Test No. 110 Normal Consistency Water 52 Points

Sample No. 63 Ave 23.1 S.D. 0.4 C.V. 1.9 Sample No. 64 Ave 22.9 S.D. 0.4 C.V. 1.7

Labs Eliminated: 1221, 1251

CCRL Proficiency Sample Program Air Entrainment POZZOLAN Samples No. 63 and No. 64

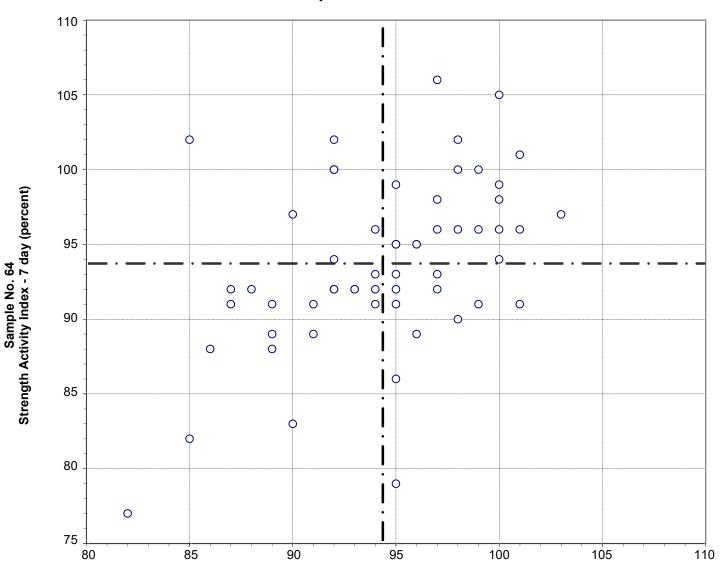


Air Entrainment (percent)

Test No. 350 Air Entrainment 11 Points

Sample No. 63 Ave 0.035 S.D. 0.018 C.V. 51 Sample No. 64 Ave 0.029 S.D. 0.015 C.V. 51

CCRL Proficiency Sample Program Strength Activity Index - 7 day POZZOLAN Samples No. 63 and No. 64



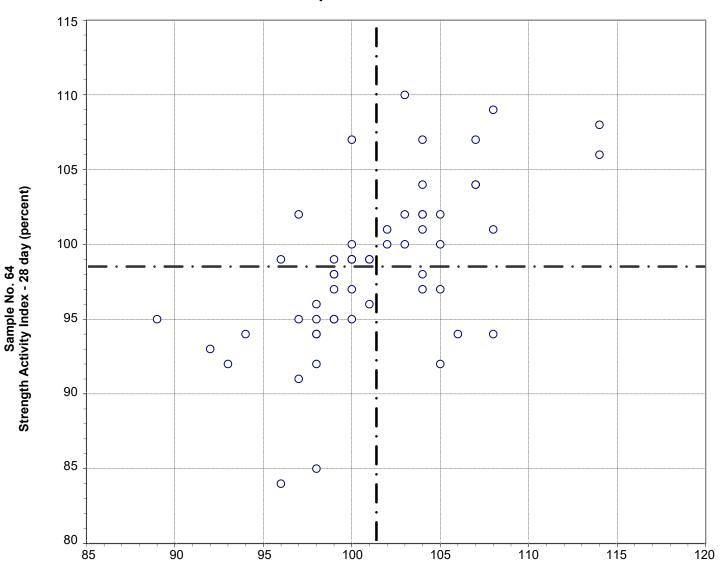
Sample No. 63 Strength Activity Index - 7 day (percent)

Test No. 359 Strength Activity Index - 7 day 58 Points

Sample No. 63 Ave 94 S.D. 4.7 C.V. 5.0 Sample No. 64 Ave 94 S.D. 5.7 C.V. 6.1

Labs Eliminated: 148, 176

CCRL Proficiency Sample Program Strength Activity Index - 28 day POZZOLAN Samples No. 63 and No. 64



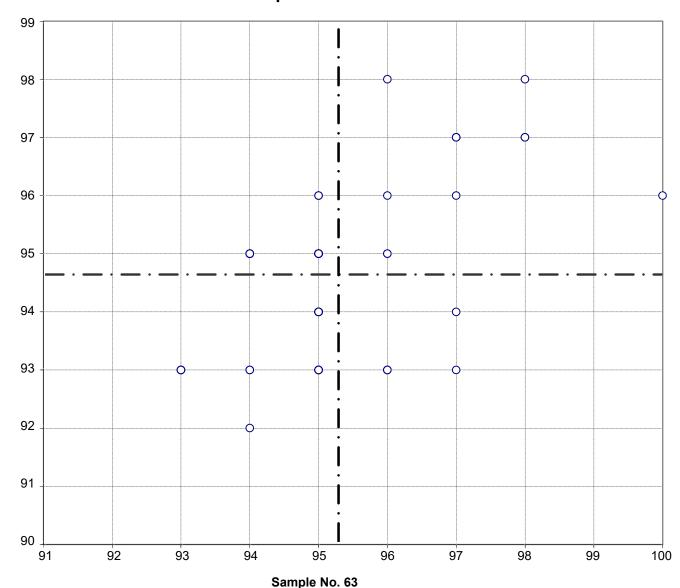
Sample No. 63 Strength Activity Index - 28 day (percent)

Test No. 360 Strength Activity Index - 28 day 56 Points

Sample No. 63 Ave 101 S.D. 4.8 C.V. 4.7 Sample No. 64 Ave 98 S.D. 5.4 C.V. 5.5

Labs Eliminated: 10, 40

CCRL Proficiency Sample Program SAI Water Requirement POZZOLAN Samples No. 63 and No. 64



Test No. 370 SAI Water Requirement 57 Points

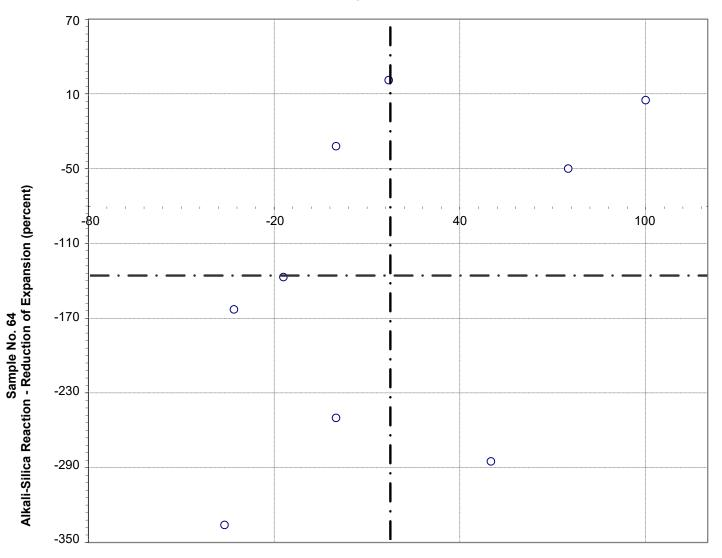
SAI Water Requirement (percent)

Sample No. 63 Ave 95 S.D. 1.4 C.V. 1.4 Sample No. 64 Ave 95 S.D. 1.4 C.V. 1.5

Labs Eliminated: 1

SAI Water Requirement (percent)

CCRL Proficiency Sample Program Alkali-Silica Reaction - Reduction of Expansion POZZOLAN Samples No. 63 and No. 64



Sample No. 63
Alkali-Silica Reaction - Reduction of Expansion (percent)

Test No. 390 Alkali-Silica Reaction - Reduction of Expansion 9 Points

Sample No. 63 Ave 17 S.D. 48 C.V. 277 Sample No. 64 Ave -137 S.D. 132 C.V. -96